RATEMATCH-GETTING STARTED GUIDE-







+ SHARE:

Share market updates via text, email and social media

+ REAL-TIME:

Help families make a confident mortgage decision with up-to-the-minute market insight

+ INSTANT NOTIFICATIONS:

Deliver real-time market advice like never before



Download the app on



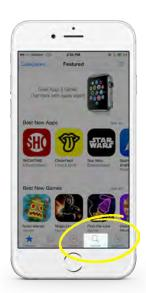


DOWNLOAD RATEWATCH ON IOS

SELECT the App Store icon on your home screen.



2



Select the Search button on the bottom of your App Store page.

SEARCH for "RateWatch."





GET RateWatch.

Once you select GET, the same button text will change to INSTALL.

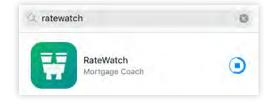






INSTALL and the app will begin downloading.

A circle status bar with a stop button in the center will indicate the progress of the download.





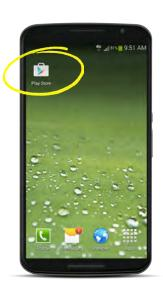
OPEN the app once the download completes.

Once the app is finished downloading, circle status bar will say OPEN.



DOWNLOAD RATEWATCH ON ANDROID

SELECT the Play Store icon on your home screen.

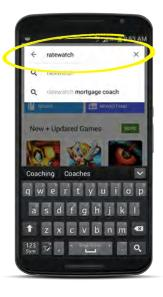


2



Find the search bar at the top of the Play Store.

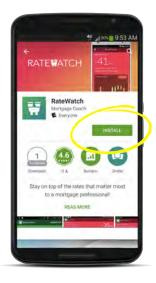
SEARCH for "RateWatch".



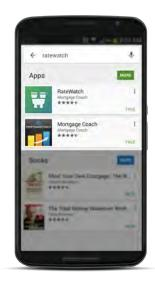


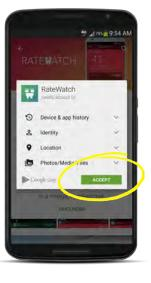
CLICK RateWatch.





Click on **INSTALL**.





Click on **ACCEPT**.

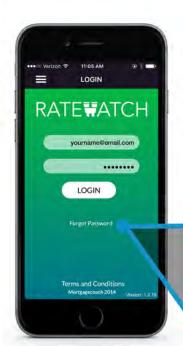


OPEN the app once the download completes.



HOW TO LOG INTO RATEWATCH

1



ENTER your username and password (the same as your Mortgage Coach login info).



Forgot your Password?

CLICK on FORGET PASSWORD.

CLICK on RESET and an email will be sent to you with a new temporary password.



On the app, login with your temporary password.

Then **CREATE** a new password.



HOW TO SHARE RATEWATCH

iPhone:

CLICK ON SHARE

at the right hand corner of the screen.



1

Android:

CLICK ON <

on the top bar at the right of the screen.



From the resulting menu, **CHOOSE** how you would like to share your report:

